

Financial Year 2012/13 2nd Quarter, 1st Half

Investor Relations November 2012




Business concept

First choice for high tech steel solutions

- Steel is and will always be the base of voestalpine Group
- Our downstream strategy is strongly driving evolution from a steel maker to a processing and technology group
- We offer custom made solutions based on most advanced products and perfect service
- We focus on strategic markets with utmost technological and quality requirements, such as energy and mobility (automotive, railway and aircraft industry)
- Long term relationships with customers, suppliers and R&Dinstitutions are key drivers for innovation and progression





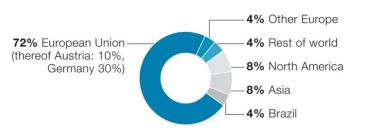


Number 3 in Europe by size & market cap

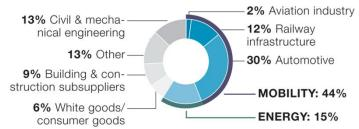
Global footprint



Revenue by regions (Business year 2011/12)



Revenue by industries (Business year 2011/12)



Leading position in core segments

24% 20% 33% 23%

voestalpine Group (FY 2011/12)









Steel	
Division	1

Top European player

Top three European supplier of high quality sheet and global top position in heavy plate for the most demanding applications.

Special Steel Division

Global leadership

Worldwide leader in tool steel. Leading position in high-speed steel and forgings.

Metal Engineering Division

Global leadership

European market leader for rails and processed wire, world market leader for turnouts and complete railway systems; leading position in welding consumables and high-tech seamless tubes.

Metal Forming Division

Global leadership

Leading worldwide provider of high-quality metal processing solutions, in particular special sections and precision steel coil as well as special components for the automobile industry



Current situation



€m	Q1 2012/13 01.04. – 30.06.2012		Q2 2012/13 01.07. – 30.09.2012		H1 2012/13 01.04. – 30.09.2012		H1 2011/12 01.04. – 30.09.2011	
Sales	3,051		2,882		5,933		5,978	
EBITDA / EBITDA-margin	375	12.3 %	355	12.3 %	730	12.3 %	824	13.8 %
EBIT / EBIT-margin	231	7.6 %	210	7.3 %	441	7.4 %	531	8.9 %

- Markets under pressure economic environment further weakening
 - Economic slowdown in several Northern and Western European countries,
 Southern Europe unchanged weak
 - Doubts about sustainability of US-momentum
 - Reduction of expected growth rates in most emerging countries
- Business performance of voestalpine Group holding up well in 1H FY 2012/13
 - Full utilization of capacities in all four divisions
 - Largely stable operational profit (EBITDA) in consecutive quarterly comparison
 - Some influence from summer-seasonality in Q2
 - Order activities after summer weakening in several business units



Steel Division

Business development



€m	Q1 2012/13 01.04. – 30.06.2012		Q2 2012/13 01.07. – 30.09.2012		H1 2012/13 01.04. – 30.09.2012		H1 2011/12 01.04. – 30.09.2011	
Sales	1,000		980		1,980		2,016	
EBITDA / EBITDA-margin	109	10.9 %	130	13.2 %	238	12.0 %	272	13.5 %
EBIT / EBIT-margin	52	5.2 %	73	7.4 %	125	6.3 %	161	8.0 %

- Structurally unbalanced demand/supply-situation in European steel industry
 - Limited pricing power due to structural overcapacities and weakening demand
 - No major impulse from short-term capacity adjustments so far
- voestalpine Steel Division doing comparatively well in this environment
 - Demand from high end market segments more stable and in general on higher levels
 - Full utilization of capacities in 1H 2012/13
 - Heavy plate business specifically under pressure (delay of large oil/gas projects)
- Raw material prices volatile, but in general prolonging downswing



Special Steel Division

Business development



€m	Q1 2012/13 01.04. – 30.06.2012		Q2 2012/13 01.07. – 30.09.2012		H1 2012/13 01.04. – 30.09.2012		H1 2011/12 01.04. – 30.09.2011	
Sales	736		686		1,422		1,464	
EBITDA / EBITDA-margin	105	14.3 %	91	13.2 %	196	13.7 %	218	14.9 %
EBIT / EBIT-margin	69	9.3 %	54	7.9 %	123	8.6 %	142	9.7 %

- Overall business environment increasingly mixed
 - Stable development in oil & gas exploration, consumer goods and aviation industries
 - Slowdown in automotive industry and commercial vehicle segment
 - No recovery in energy equipment so far
- Ambivalent situation in core regions
 - Stable development in the US; Asia and Brazil slightly weaker, growth rates of most emerging markets easing
 - Western and Northern European markets show a slowdown of momentum since summer,
 Southern and Eastern Europe with unchanged cautious order behaviour



Metal Engineering Division

Business development



€m	Q1 2012/13 01.04. – 30.06.2012		Q2 2012/13 01.07. – 30.09.2012		H1 2012/13 01.04. – 30.09.2012		H1 2011/12 01.04. – 30.09.2011	
Sales	806		740		1,546		1,504	
EBITDA / EBITDA-margin	111	13.8 %	95	12.8 %	206	13.4 %	229	15.2 %
EBIT / EBIT-margin	84	10.4 %	67	9.1 %	151	9.8 %	172	11.4 %

- Stable development since spring only interrupted by summer-seasonality
 - Strong demand for premium rails, particularly from overseas markets and Asia
 - Production of standard rails in Duisburg at two-shift level, shut-down-process on track
 - In turnout technology segment sustained momentum in North America, Brazil, South Africa, Australia and upturn in China offsetting weaker demand in Europe
 - Seamless tubes benefit from on-going investments in oil & gas exploration
 - Wire-business slightly weaker since summer
 - Welding consumables on overall solid demand level
- Successful relining of blast furnace in Donawitz / Austria in Q2



Metal Forming Division

Business development



€m	Q1 2012/13 01.04. – 30.06.2012		Q2 2012/13 01.07. – 30.09.2012		H1 2012/13 01.04. – 30.09.2012		H1 2011/12 01.04. – 30.09.2011	
Sales	611		567		1,178		1,217	
EBITDA / EBITDA-margin	69	11.2 %	57	10.2 %	126	10.7 %	140	11.5 %
EBIT / EBIT-margin	46	7.5 %	35	6.2 %	82	6.9 %	94	7.7 %

- Merger of former Profilform and Automotive Divisions successfully completed
- Overall increasing margin pressure
- Mixed situation in tubes & sections segment
 - Agricultural machinery and aviation industry unchanged on high levels
 - Commercial vehicle, building and alternative energy segments weaker
- Unchanged full capacity utilization in automotive body parts segment
 - EU car production yoy in September down 13.4 %
 - EU car sales in September for the 12th consecutive month declining
- Precision strip segment doing well on solid levels
- Investment projects in Brazil, China, South Africa and US well on track

voestalpine

VOES alpine

Financial overview



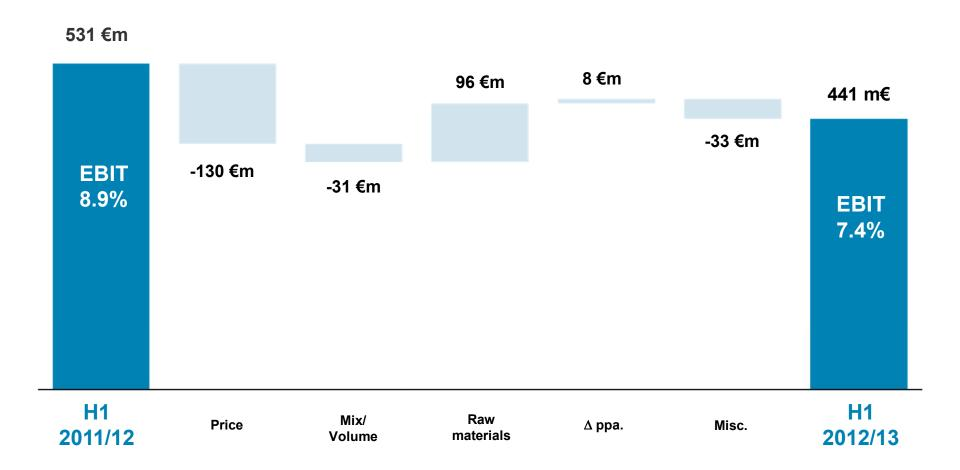
Consolidated overview

		FY 2011/12	H1 2011/12 01.04 30.09.2011	H1 2012/13 01.04 30.09.2012	Delta in %
Sales	€m	12,058	5,978	5,933	-0.8
EBITDA	€m	1,302	824	730	-11.5
% of Sales	%	10.8	13.8	12.3	
EBIT	€m	704	531	441	-17.1
% of Sales	%	5.8	8.9	7.4	
EBT	€m	504	443	348	-21.5
Net Profit	€m	413	346	270	-22.1
EPS*	€	1.98	1.82	1.36	-25.3
Investments**	€m	575	227	301	32.4
Depreciation	€m	598	293	289	-2.6

^{*} Based on average number of shares

^{**} Fixed assets and acquisitions

Development EBIT



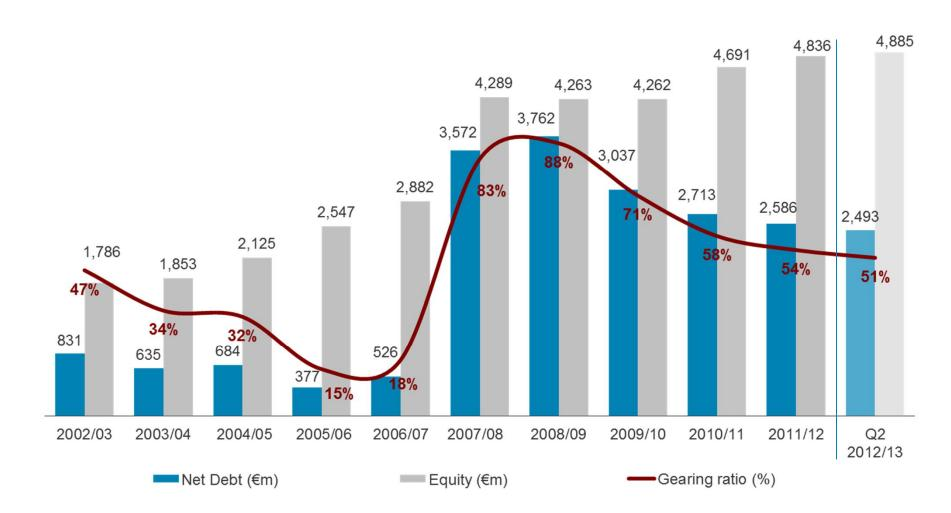
voestalpine
ONE STEP AHEAD.

voestalpine Group Development cash flow

		FY 2011/12	H1 FY 2011/12	H1 FY 2012/13
Cash flow from result	€m	994	618	581
Changes in working capital	€m	-137	-450	23
Cash flow from operating activities	€m	857	168	604
Cash flow from investing activities	€m	-516	-232	-344
Free cash flow	€m	341	-64	260

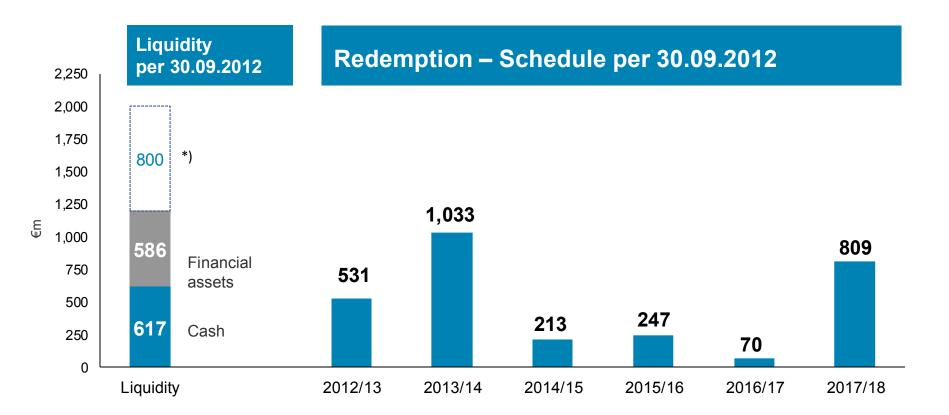


Development gearing ratio





Development liquidity



Comfortable liquidity position and balanced maturity profile



^{*)} Syndicated loan (forward): 400 €m, committed lines: 400 €m, closed on November 23, 2011

Global growth expectations

Chance of forecasts within only ten months

October 2012: "Coping with High Debt and Sluggish Growth" (IMF)

	Jan	uary	April		July		October	
	2012f	2013f	2012f	2013f	2012f	2013f	2012f	2013f
Germany	0.3	1.5	0.6	1.5	1.0	1.4	0.9	0.9
USA	1.8	2.2	2.1	2.4	2.0	2.3	2.2	2.1
China	8.2	8.8	8.2	8.8	8.0	8.5	7.8	8.2
India	7.0	7.3	6.9	7.3	6.1	6.5	4.9	6.0
Brazil	3.0	4.0	3.0	4.1	2.5	4.6	1.5	4.0
Euro zone	-0.5	0.8	-0.3	0.9	-0.3	0.7	-0.4	0.2
Advanced economies	1.2	1.9	1.4	2.0	1.4	1.9	1.3	1.5
World	3.3	3.9	3.5	4.1	3.5	3.9	3.3	3.6

GDP growth projections for 2012 and 2013 in % – Source: IMF World Ecnomic Outlook

voestalpine Group Outlook

- Debt problems of mature economies remain unsolved in the short run
- Growth perspectives of emerging markets not (yet) back on track
- Pressure on global markets most likely to continue for the rest of BY 2012/13
- Further downside risk partly limited by increasing restocking needs in several industry segments
- No major downturn of voestalpine utilization rates expected

Due to weak growth expectations in the next 6-9 months EBITDA – revision for BY 2012/13 from previously approx. EUR 1.5 bn to approx. EUR 1.4 bn and EBIT – revision from previously approx. EUR 900 m to approx. EUR 800 m

VOES alpine

IR Contact

Reuters VOES.VI

Peter Fleischer

Head of Investor Relations

E-Mail peter.fleischer@voestalpine.com

Phone +43/50304/15-9949

Bloomberg VOE AV **Gerald Resch**

Investor Relations Manager

E-Mail gerald.resch@voestalpine.com

Phone +43/50304/15-3152

